Allianz US High Yield

Allianz Global Investors Fund AT



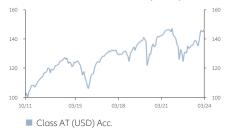
- The Fund is exposed to significant risks of investment/general market, country and region, emerging market, creditworthiness/credit rating/downgrading, interest rate, default, valuation, sovereign debt, RMB and the adverse impact on RMB share classes due to currency depreciation.
- The Fund may invest in high-yield (non-investment grade and unrated) investments which may subject to higher risks, such as volatility, loss of principal and interest, creditworthiness and downgrading, default, interest rate, general market and liquidity risks and therefore may increase the risk of loss of original investment.
- The Fund may invest in financial derivative instruments ("FDI") which may expose to higher leverage, counterparty, liquidity, valuation, volatility, market and over the counter transaction risks. The Fund's net derivative exposure may be up to 50% of the Fund's net asset value.
- This investment may involve risks that could result in loss of part or entire amount of investors' investment.
- In making investment decisions, investors should not rely solely on this material.
- Note: Dividend payments may, at the sole discretion of the Investment Manager, be made out of the Fund's capital or effectively out of the Fund's capital which represents a return or withdrawal of part of the amount investors originally invested and/or capital gains attributable to the original investment. This may result in an immediate decrease in the NAV per share and the capital of the Fund available for investment in the future and capital growth may be reduced, in particular for hedged share classes for which the distribution amount and NAV of any hedged share classes (HSC) may be adversely affected by differences in the interests rates of the reference currency of the HSC and the base currency of the Fund.

Investment Objective

The Fund aims at long-term capital growth and income by investing in high yield rated corporate bonds of US bond markets.

Performance Overview

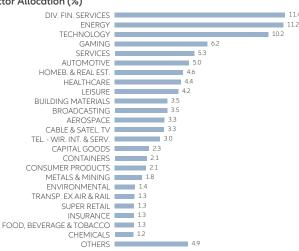
Indexed Performance since Inception (NAV-NAV)



| Cumulative Returns | Year to Date | 1 Year | 3 Years | 5 Years | Since Inception |
|-----------------------|--------------|--------|---------|---------|-----------------|
| NAV-NAV (%) | 0.78 | 9.48 | 3.30 | 10.44 | 46.89 |
| | | | | | |
| Calendar Year Returns | 2023 | 2022 | 2021 | 2020 | 2019 |
| NAV-NAV (%) | 11.86 | -11.48 | 3.81 | 0.57 | 13.07 |

Portfolio Analysis

Sector Allocation (%)



Credit Rating Allocation (%)



Portfolio Analysis

| Top 10 Holdings ¹ | Sector | % |
|--|--------------------------|------|
| CAESARS ENTERTAIN INC 8.125% 07/01/27 | GAMING | 2.5 |
| TENET HEALTHCARE CORP 6.125% 10/01/28 | HEALTHCARE | 2.4 |
| CCO HLDGS LLC/CAP CORP 7.375% 03/01/31 | CABLE & SATEL. TV | 2.3 |
| FRONTIER COMMUNICATIONS 8.75% 05/15/30 | TEL WIR. INT. & SERV. | 1.7 |
| IRON MOUNTAIN INC 7% 02/15/29 | HOMEB. & REAL EST. | 1.7 |
| CLARIOS GLOBAL LP/US FIN 8.5% 05/15/27 | TECHNOLOGY | 1.7 |
| SEAGATE HDD CAYMAN 8.5% 07/15/31 | TECHNOLOGY | 1.6 |
| BOMBARDIER INC 7.5% 02/01/29 | AEROSPACE | 1.5 |
| LIGHT & WONDER INTL INC 7% 05/15/28 | GAMING | 1.5 |
| WESCO DISTRIBUTION INC 7.25% 06/15/28 | SERVICES | 1.5 |
| Total | | 18.4 |

| Statistics Summary | |
|------------------------|------------|
| Average Coupon | 7.14% |
| Average Credit Quality | B+ |
| Effective Maturity | 5.30 years |
| Effective Duration | 2.96 years |
| Yield to Maturity | 7.02% |

Fund Details

| Share Class | Class AT (USD) Acc. | Class AT (HKD) Acc. | | | | |
|--|--|---------------------|--|--|--|--|
| Fund Manager ² | Justin Kass, Michael Yee, David Oberto | | | | | |
| Fund Size ³ | USD 573.95m | | | | | |
| Number of Holdings | 9 | 96 | | | | |
| Sustainability-related Disclosure Regulation ⁴ | Artio | cle 6 | | | | |
| Base Currency | US | SD | | | | |
| Subscription Fee (Sales Charge) | Upt | 0 5% | | | | |
| Management Fee (All-in- Fee ⁵) | 1.19% p.a. | 1.19% p.a. | | | | |
| Total Expense Ratio ⁶ | 1.24% | 1.24% | | | | |
| Unit NAV | USD 14.6886 | HKD 14.7568 | | | | |
| Inception Date | 21/10/2011 | 21/10/2011 | | | | |
| Dividend Frequency | N/A | N/A | | | | |
| ISIN Code | LU0674994412 | LU0674994503 | | | | |
| Bloomberg Ticker | AUSHATU LX | AUSHATH LX | | | | |
| Cumulative Returns (%) | | | | | | |
| Year to Date | 0.78 | 0.93 | | | | |
| 1 Year | 9.48 | 9.11 | | | | |
| 3 Years | 3.30 | 3.99 | | | | |
| 5 Years | 10.44 | 9.96 | | | | |
| Since Inception | 46.89 | 47.57 | | | | |
| Calendar Year Returns (%) | | | | | | |
| 2023 | 11.86 | 12.04 | | | | |
| 2022 | -11.48 | -11.47 | | | | |
| 2021 | 3.81 | 4.39 | | | | |
| 2020 | 0.57 | 0.07 | | | | |
| 2019 | 13.07 | 12.43 | | | | |

| Opportunities ⁷ | Risks ⁷ |
|--|--|
| Particular yield potential of high-yielding corporate bonds | High-yielding corporate bonds entail above-average risk of volatility and capital loss. The Fund unit price may be subject to sharply increased volatility |
| Capital gains opportunities on declining market yields | Bonds suffer price declines on rising interest rates |
| Currency gains against investor currency possible in unhedged unit classes | Currency losses against investor currency possible in unhedged unit classes |
| Broad diversification in securities | Limited participation in the potential of securities |
| Potential extra returns through single security analysis and active management | No guarantee that single security analysis and active management will be successful |

Source: All fund data quoted are Allianz Global Investors/IDS GmbH/Morningstar, as at 31/03/2024, unless stated otherwise.

Allianz Global Investors and Voya Investment Management (Voya IM) have entered into a long-term strategic partnership, and as such, as of 25 July 2022, the investment team transferred to Voya IM and Voya IM became the delegated manager for this Fund. AllianzGI continues to provide information and services to Voya IM for this investment through a transitional service agreement.

Fund performance is calculated on NAV to NAV basis in denominated currency of the respective share class with gross dividends re-invested.

- 1) Securities may be held directly or indirectly via other investment vehicles.
- Effective from 25 July 2022, this Fund Manager has transferred to Voya Investment Management Co. LLC ("Voya IM") as part of the strategic partnership agreement between Allianz Global Investors and Voya IM.
- 3) The Fund Size quoted includes all share classes of the Fund.
- 4) EU Sustainability-related Disclosure Regulation. Information is accurate at time of publishing.
- 5) The All-in-Fee includes the expenses previously called management and administration fees.
- Total Expense Ratio (TER): Total cost (except transaction costs) charged to the Fund during the last financial year (as at 30/09/2023) expressed as a ratio of the Fund's average NAV. For share classes that have been incepted for less than one year as at close of the last financial year (please refer to the Inception Date in the Fund Details table), the TER will be annualised. For share classes incepted after the close of the last financial year, the TER will be reflected as N/A.
- The investment opportunities described herein are for reference only but not guaranteed and are not indicative of future performance. The risks described herein are not meant to be exhaustive, please refer to the offering documents for details of risk factors.

Information herein is based on sources we believe to be accurate and reliable as at the date it was made. We reserve the right to revise any information herein at any time without notice. No offer or solicitation to buy or sell securities and no investment advice or recommendation is made herein. In making investment decisions, investors should not rely solely

on this material but should seek independent professional advice.
Investing in fixed income instruments (if applicable) may expose investors to various risks, including but not limited to creditworthiness, interest rate, liquidity and restricted flexibility risks. Changes to the economic environment and market conditions may affect these risks, resulting in an adverse effect to the value of the investment. During periods of rising nominal interest rates, the values of fixed income instruments (including short positions with respect to fixed income instruments) are generally expected to decline. Conversely, during periods of declining interest rates, the values are generally expected to rise. Liquidity risk may possibly delay or prevent account withdrawals or redemptions. Investment involves risks, in particular, risks associated with investment in emerging and less developed markets. Past performance is not indicative of future performance. Investors should read the offering documents for further details, including the risk factors, before investing. This material and website have not been reviewed by the Securities and Futures Commission of Hong Kong. Issued by Allianz Global Investors Asia Pacific Limited.

Allianz Global Investors Asia Pacific Limited (32/F, Two Pacific Place, 88 Queensway, Admiralty, Hong Kong.) is the Hong Kong Representative and is regulated by the Securities and Futures Commission of Hong Kong.

and Futures Commission of Hong Kong. (54/F, One Island East 18 Westlands Road, Quarry Bay, Hong Kong).

Admaster ID: 3504856













Allianz US High Yield

Allianz Global Investors Fund **AM**



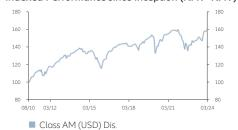
- The Fund is exposed to significant risks of investment/general market, country and region, emerging market, creditworthiness/credit rating/downgrading, interest rate, default, valuation, sovereign debt, RMB and the adverse impact on RMB share classes due to currency depreciation.
- The Fund may invest in high-yield (non-investment grade and unrated) investments which may subject to higher risks, such as volatility, loss of principal and interest, creditworthiness and downgrading, default, interest rate, general market and liquidity risks and therefore may increase the risk of loss of original investment
- The Fund may invest in financial derivative instruments ("FDI") which may expose to higher leverage, counterparty, liquidity, valuation, volatility, market and over the counter transaction risks. The Fund's net derivative exposure may be up to 50% of the Fund's net asset value.
- This investment may involve risks that could result in loss of part or entire amount of investors' investment.
- In making investment decisions, investors should not rely solely on this material.
- Note: Dividend payments may, at the sole discretion of the Investment Manager, be made out of the Fund's capital or effectively out of the Fund's capital which represents a return or withdrawal of part of the amount investors originally invested and/or capital gains attributable to the original investment. This may result in an immediate decrease in the NAV per share and the capital of the Fund available for investment in the future and capital growth may be reduced, in particular for hedged share classes for which the distribution amount and NAV of any hedged share classes (HSC) may be adversely affected by differences in the interests rates of the reference currency of the HSC and the base currency of the Fund.

Investment Objective

The Fund aims at long-term capital growth and income by investing in high yield rated corporate bonds of US bond markets.

Performance Overview

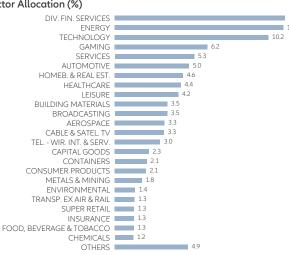
Indexed Performance since Inception (NAV-NAV)



| Cumulative Returns | Year to Date | 1 Year | 3 Years | 5 Years | Since Inception |
|-----------------------|--------------|--------|---------|---------|-----------------|
| NAV-NAV (%) | 0.78 | 9.49 | 3.27 | 10.45 | 59.70 |
| | | | | | |
| Calendar Year Returns | 2023 | 2022 | 2021 | 2020 | 2019 |
| NAV-NAV (%) | 11.80 | -11.42 | 3.75 | 0.51 | 13.14 |

Portfolio Analysis

Sector Allocation (%)



Credit Rating Allocation (%)



Portfolio Analysis

| Top 10 Holdings ¹ | Sector | % |
|--|--------------------------|------|
| CAESARS ENTERTAIN INC 8.125% 07/01/27 | GAMING | 2.5 |
| TENET HEALTHCARE CORP 6.125% 10/01/28 | HEALTHCARE | 2.4 |
| CCO HLDGS LLC/CAP CORP 7.375% 03/01/31 | CABLE & SATEL. TV | 2.3 |
| FRONTIER COMMUNICATIONS 8.75% 05/15/30 | TEL WIR. INT. & SERV. | 1.7 |
| IRON MOUNTAIN INC 7% 02/15/29 | HOMEB. & REAL EST. | 1.7 |
| CLARIOS GLOBAL LP/US FIN 8.5% 05/15/27 | TECHNOLOGY | 1.7 |
| SEAGATE HDD CAYMAN 8.5% 07/15/31 | TECHNOLOGY | 1.6 |
| BOMBARDIER INC 7.5% 02/01/29 | AEROSPACE | 1.5 |
| LIGHT & WONDER INTL INC 7% 05/15/28 | GAMING | 1.5 |
| WESCO DISTRIBUTION INC 7.25% 06/15/28 | SERVICES | 1.5 |
| Total | | 18.4 |

| Statistics Summary | | | |
|------------------------|-------|--------------------|------------|
| Average Coupon | 7.14% | Effective Maturity | 5.30 years |
| Average Credit Quality | B+ | Effective Duration | 2.96 years |
| Yield to Maturity | 7.02% | | |

| Dividend History ² | Dividend / Share | Annualised Dividend Yield ³ | Ex-Dividend Date | |
|-------------------------------|---------------------|---|---------------------|--|
| Class AM (USD) Dis. | USD 0.03110 | 6.81% | 15/03/2024 | |
| Class AM (HKD) Dis. | HKD 0.03080 | 6.76% | 15/03/2024 | |
| Class AM (H2-AUD) Dis. | AUD 0.02580 | 5.66% | 15/03/2024 | |
| Class AM (H2-CAD) Dis. | CAD 0.03170 | 6.91% | 15/03/2024 | |
| Class AM (H2-EUR) Dis. | EUR 0.02000 | 4.12% | 15/03/2024 | |
| Class AM (H2-GBP) Dis. | GBP 0.02610 | 5.54% | 15/03/2024 | |
| Class AM (H2-RMB) Dis. | CNY 0.02000 | 4.88% | 15/03/2024 | |
| Class AM (H2-SGD) Dis. | SGD 0.02520 | 5.64% | 15/03/2024 | |
| Class AM (H2-NZD) Dis. | NZD 0.02680 | 6.19% | 15/03/2024 | |

Fund Details

| Share Class ^ | Class AM (USD) Dis. | Class AM (HKD) Dis. | Class AM (H2-AUD) Dis. | Class AM (H2-CAD) Dis. | Class AM (H2-EUR) Dis. | Class AM (H2-GBP) Dis. | Class AM (H2-RMB) Dis. | Class AM (H2-SGD) Dis. | Class AM (H2-NZD) Dis. |
|--|------------------------|------------------------|---------------------------|---------------------------|---------------------------|---------------------------|---------------------------|---------------------------|---------------------------|
| Fund Manager ⁴ | | | | Justin Kass | , Michael Yee, Do | avid Oberto | | | |
| Fund Size ⁵ | | | | | USD 573.95m | | | | |
| Number of Holdings | | | | | 96 | | | | |
| Sustainability-related Disclosure Regulation ⁶ | | | | | Article 6 | | | | |
| Base Currency | | | | | USD | | | | |
| Subscription Fee (Sales Charge) | | | | | Up to 5% | | | | |
| Management Fee (All-in- Fee ⁷) | 1.19% p.a. | 1.19% p.a. | 1.19% p.a. | 1.19% p.a. | 1.19% p.a. | 1.19% p.a. | 1.19% p.a. | 1.19% p.a. | 1.19% p.a. |
| Total Expense Ratio ⁸ | 1.24% | 1.24% | 1.24% | 1.24% | 1.24% | 1.24% | 1.24% | 1.24% | 1.24% |
| Unit NAV | USD 5.7025 | HKD 5.6897 | AUD 5.6664 | CAD 5.731 | EUR 5.9929 | GBP 5.8514 | CNY 5.0665 | SGD 5.5478 | NZD 5.3918 |
| Inception Date | 02/08/2010 | 16/08/2011 | 02/12/2011 | 02/12/2011 | 02/12/2011 | 02/12/2011 | 11/04/2012 | 15/06/2012 | 17/07/2012 |
| Dividend Frequency ² | Monthly | Monthly | Monthly | Monthly | Monthly | Monthly | Monthly | Monthly | Monthly |
| ISIN Code | LU0516397667 | LU0648978533 | LU0649033221 | LU0676280554 | LU0676280711 | LU0676280802 | LU0765755177 | LU0761598746 | LU0788519618 |
| Bloomberg Ticker | AUSHYAM LX | AUSHIAM LX | AUSHAAM LX | AUSHCAM LX | AUSHEAM LX | AUSHGAM LX | AUSHRAM LX | AUAMH2S LX | AUAMH2N LX |
| Cumulative Returns (%) | | | | | | | | | |
| Year to Date | 0.78 | 0.94 | 0.52 | 0.67 | 0.42 | 0.74 | 0.02 | 0.38 | 0.83 |
| 1 Year | 9.49 | 9.12 | 8.09 | 8.72 | 7.46 | 9.01 | 6.13 | 7.71 | 9.46 |
| 3 Years | 3.27 | 4.04 | 0.16 | 2.10 | -2.22 | 1.41 | 1.62 | 1.02 | 2.85 |
| 5 Years | 10.45 | 10.06 | 4.65 | 7.68 | 0.08 | 5.27 | 10.95 | 6.63 | 7.97 |
| Since Inception | 59.70 | 47.19 | 55.52 | 42.97 | 21.74 | 34.30 | 58.89 | 31.94 | 47.74 |
| Calendar Year Returns (%) | | | | | | | | | |
| 2023 | 11.80 | 12.12 | 10.25 | 11.15 | 9.45 | 11.06 | 8.53 | 10.23 | 11.66 |
| 2022 | -11.42 | -11.57 | -12.59 | -11.87 | -13.53 | -12.36 | -11.34 | -11.92 | -11.93 |
| 2021 | 3.75 | 4.40 | 3.55 | 3.70 | 3.03 | 3.59 | 6.38 | 3.78 | 3.91 |
| 2020 | 0.51 | 0.09 | -0.94 | -0.13 | -1.34 | -1.04 | 1.79 | 0.08 | -0.55 |
| 2019 | 13.14 | 12.52 | 12.13 | 12.22 | 9.65 | 11.10 | 13.56 | 12.17 | 12.15 |

Opportunities ⁹ Risks ⁹

| Particular yield potential of high-yielding corporate bonds | High-yielding corporate bonds entail above-average risk of volatility and capital loss. The Fund unit price may be subject to sharply increased volatility |
|--|--|
| Capital gains opportunities on declining market yields | Bonds suffer price declines on rising interest rates |
| Currency gains against investor currency possible in unhedged unit classes | Currency losses against investor currency possible in unhedged unit classes |
| Broad diversification in securities | Limited participation in the potential of securities |
| Potential extra returns through single security analysis and active management | No guarantee that single security analysis and active management will be successful |

Source: All fund data quoted are Allianz Global Investors/IDS GmbH/Morningstar, as at 31/03/2024, unless stated otherwise

Allianz Global Investors and Voya Investment Management (Voya IM) have entered into a long-term strategic partnership, and as such, as of 25 July 2022, the investment team transferred to Voya IM and Voya IM became the delegated manager for this Fund. AllianzGI continues to provide information and services to Voya IM for this investment through a transitional service agreement.

Fund performance is calculated on NAV to NAV basis in denominated currency of the respective share class with gross dividends re-invested. HKD/USD based investors are exposed to foreign exchange fluctuations.

- ^ The currency-hedged share classes are not recommended for investors whose base currency of investment is not in respective hedged currencies.
- 1) Securities may be held directly or indirectly via other investment vehicles.
- Dividend payments are applicable for Class AM Dis (monthly distribution) and for reference only. Yields are not guaranteed, dividend may be paid out from capital (Class AM). This may result in an immediate decrease in the NAV per share and may reduce the capital available for the Fund for future investment and capital growth. Positive distribution yield does not imply positive return.
- Annualised Dividend Yield = [(1 + Dividend Per Share / Ex-Dividend Date NAV)12 1] X 100. The annualised dividend yield is calculated based on the latest dividend distribution with dividend reinvested, and may be higher or lower than the actual annual dividend yield. Positive distribution yield does not imply positive return. Dividend is not guaranteed. Historical dividend yield is not indicative of future dividend payouts.
- Effective from 25 July 2022, this Fund Manager has transferred to Voya Investment Management Co. LLC ("Voya IM") as part of the strategic partnership agreement between Allianz Global Investors and Voya IM.
- 5) The Fund Size quoted includes all share classes of the Fund.
- 6) EU Sustainability-related Disclosure Regulation. Information is accurate at time of publishing.
- 7) The All-in-Fee includes the expenses previously called management and administration fees.
- 8) Total Expense Ratio (TER): Total cost (except transaction costs) charged to the Fund during the last financial year (as at 30/09/2023) expressed as a ratio of the Fund's average NAV. For share classes that have been incepted for less than one year as at close of the last financial year (please refer to the Inception Date in the Fund Details table), the TER will be annualised. For share classes incepted after the close of the last financial year, the TER will be reflected as N/A.
- The investment opportunities described herein are for reference only but not guaranteed and are not indicative of future performance. The risks described herein are not meant to be exhaustive, please refer to the offering documents for details of risk factors.

Information herein is based on sources we believe to be accurate and reliable as at the date it was made. We reserve the right to revise any information herein at any time without notice. No offer or solicitation to buy or sell securities and no investment advice or recommendation is made herein. In making investment decisions, investors should not rely solely

on this material but should seek independent professional advice.
Investing in fixed income instruments (if applicable) may expose investors to various risks, including but not limited to creditworthiness, interest rate, liquidity and restricted flexibility risks. Changes to the economic environment and market conditions may affect these risks, resulting in an adverse effect to the value of the investment. During periods of rising nominal interest rates, the values of fixed income instruments (including short positions with respect to fixed income instruments) are generally expected to decline. Conversely, during periods of declining interest rates, the values are generally expected to rise. Liquidity risk may possibly delay or prevent account withdrawals or redemptions. Investment involves risks, in particular, risks associated with investment in emerging and less developed markets. Past performance is not indicative of future performance. Investors should read the offering documents for further details, including the risk factors, before investing. This material and website have not been reviewed by the Securities and Futures Commission of Hong Kong. Issued by Allianz Global Investors Asia Pacific Limited.

Allianz Global Investors Asia Pacific Limited (32/F, Two Pacific Place, 88 Queensway, Admiralty, Hong Kong.) is the Hong Kong Representative and is regulated by the Securities and Futures Commission of Hong Kong.

and Futures Commission of Hong Kong. (54/F, One Island East 18 Westlands Road, Quarry Bay, Hong Kong).

Admaster ID: 3504856











