## Value Partners **Greater China High Yield Income Fund**



NAV per unit: Class P USD Acc - USD9.81 | Class P USD MDis - USD3.22

: USD472.4 million **Fund size** 

**CIES Eligible** 

**April 2024** 

- Value Partners Greater China High Yield Income Fund (the "Fund") primarily invests in a portfolio of fixed and floating rate bonds and other debt securities, including convertible bonds, in the Greater China region.

  The Fund may invest in high yielding securities which may be unrated or below investment grade and debt securities issued by special purpose vehicles. The Fund is therefore exposed to higher credit/insolvency risk and default risk.

  The Fund primarily invests in the Greater China region and therefore is subject to emerging market and concentration risks. Generally, investments in emerging markets are more volatile than investments in developed markets due to additional risks relating to political, social, economic and regulatory uncertainty. Adverse development in such region may affect the value of the underlying securities in which the Fund invests.
- In respect of the distribution shares for the Fund, the Manager currently intends to make monthly dividend distribution. However, the distribution rate is not guaranteed. Distribution yield is not indicative of the return of the Fund. Distribution may be paid from capital of the Fund. Investors should note that where the payment of distributions are paid out of capital, this represents and amounts to a return or withdrawal of part of the amount you originally invested or capital gains attributable to that and may result in an immediate decrease of the net asset value per share of the Fund.
- The Fund may also invest in derivatives which can involve material risks, e.g. counterparty default risk, insolvency or liquidity risk, and may expose the Fund to significant losses.
- You should not make investment decision on the basis of this marketing material alone. Please read the explanatory memorandum for details and risk factors.

## Investment objective

The Fund aims to provide capital appreciation by primarily investing in Greater China debt securities, including but not limited to high yield, convertible and mainland Chinese offshore bonds.

## **Commentary**

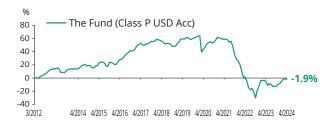
#### **Portfolio Review:**

The Asian credit market was cautious in April as continuously strong economic data renewed concern over US inflation which further push back the Fed's rate cut to later the year. Interest rate sensitive investment grade bonds underperformed. High yield was flat to slightly down. We took some profits on select positions; otherwise our portfolio was little changed during the month. Our fund is well positioned to take advantage of further credit spread normalization as rates outlook becomes more clear and risk appetite returns.

#### **Outlook:**

We will continue to pay close attention to the global inflation outlook as well as the Chinese economy and will position our portfolio accordingly.

#### Performance since launch



#### Performance update

	Class P USD Acc	Class A RMB Hedged Acc
Year-to-date	+7.1%	+6.1%
One month	-0.9%	-1.0%
One year	+3.0%	+0.3%
Three years	-38.4%	-39.5%
Five years	-38.6%	-38.2%
Total return since launch	-1.9%	-10.2%
Annualized return since launch ^	-0.2%	-1.2%

#### **NAVs & Codes**

Classes <sup>1</sup>	NAV	ISIN	Bloomberg
Class P USD Acc	9.81	KYG9319N1097	VPGCPUA KY
Class P HKD Acc	9.81	KYG9319N1253	VPGCPHA KY
Class P USD MDis	3.22	KYG9319N1170	VPGPUMD KY
Class P HKD MDis	3.23	KYG9319N1337	VPGPHMD KY
Class P SGD Hedged MDis	3.45	KYG9319N1824	VPPSHMA KY
Class A EUR Hedged Acc	5.75	KYG9319N3804	VPGAEHA KY
Class A AUD Hedged MDis	3.03	KYG9319N2327	VPGCAUD KY
Class A CAD Hedged MDis	3.16	KYG9319N2400	VPGCCAD KY
Class A GBP Hedged MDis	3.19	KYG9319N3317	VPGCAGH KY
Class A EUR Hedged MDis	3.38	KYG9319N3499	VCHAMEH KY
Class A NZD Hedged MDis	3.19	KYG9319N2574	VPGCHNZ KY
Class A RMB Hedged Acc	8.98	KYG9319N2814	VPGCAHR KY
Class A RMB Hedged MDis	3.63	KYG9319N3077	VPGCRMB KY
Class A RMB MDis	3.86	KYG9319N3150	VPGCMDR KY

#### Dividend information - Class MDis 2

Classes <sup>1</sup>	Dividend amount / unit		Ex-dividend date
Class P USD MDis	0.0269	10.0%	30-4-2024
Class P HKD MDis	0.0270	10.0%	30-4-2024
Class P SGD Hedged MDis	0.0231	8.0%	30-4-2024
Class A AUD Hedged MDis	0.0227	9.0%	30-4-2024
Class A CAD Hedged MDis	0.0245	9.3%	30-4-2024
Class A EUR Hedged MDis	0.0225	8.0%	30-4-2024
Class A GBP Hedged MDis	0.0267	10.0%	30-4-2024
Class A NZD Hedged MDis	0.0267	10.0%	30-4-2024
Class A RMB Hedged MDis	0.0242	8.0%	30-4-2024
Class A RMB MDis	0.0258	8.0%	30-4-2024

## The Fund - Class P USD Acc: Monthly performance

Year	Jan	Feb	Mar	Apr	May	Jun	Jul	Aug	Sep	Oct	Nov	Dec	Annual
2015	+0.3%	+2.0%	+0.3%	+3.5%	+1.6%	-0.2%	-0.8%	-3.6%	-1.1%	+5.5%	-0.2%	-1.0%	+6.1%
2016	-1.5%	+0.2%	+3.6%	+2.2%	+0.6%	+1.8%	+2.9%	+1.8%	+1.6%	+1.5%	-0.2%	+0.6%	+15.9%
2017	+2.8%	+2.6%	+0.7%	+1.6%	-1.9%	-0.3%	+0.9%	+0.7%	+0.7%	+1.7%	-0.4%	+0.6%	+10.1%
2018	+1.8%	-0.6%	-0.3%	-1.0%	-1.2%	-1.7%	+0.7%	-0.2%	-0.2%	-2.5%	+0.1%	+0.1%	-4.9%
2019	+2.5%	+1.5%	+3.0%	+0.3%	-0.4%	+1.1%	+0.4%	-1.4%	-0.4%	+1.1%	+0.4%	+0.9%	+9.4%
2020	+0.8%	+0.2%	-15.1%	+3.2%	+2.1%	+3.2%	+1.5%	+1.0%	-1.3%	+0.7%	+1.9%	+3.0%	-0.3%
2021	-0.7%	-0.1%	-1.0%	+0.0%	+0.1%	-0.7%	-2.4%	+1.1%	-5.6%	-8.1%	-4.9%	-2.3%	-22.5%
2022	-4.0%	-7.2%	-9.5%	+0.6%	-6.3%	-10.5%	-4.2%	+2.3%	-5.7%	-11.9%	+15.9%	+8.7%	-30.2%
2023	+9.2%	+0.5%	+0.0%	-1.2%	-6.7%	+3.0%	-1.6%	-3.3%	+0.6%	-0.7%	+3.9%	+1.4%	+4.3%
2024 (YTD)	+3.9%	+2.8%	+1.1%	-0.9%									+7.1%

The Fund is one of the eligible collective investment schemes for the purpose of the New Capital Investment Entrant Scheme (New CIES) in Hong Kong with effect from 1 March 2024.



Annualized return is calculated from inception based on published NAV.


## Top holdings 3

Name Sector 4 Country / reginal Alam Sutera Realty Tbk PT Real estate Indonesia	on % 4.8
Alam Sutera Realty Tbk PT Real estate Indonesia	4.8
12% 11/02/2025	
Wynn Macau Ltd Consumer services Macao 5.625% 08/26/2028	3.8
CAS Capital No 1 Ltd 4% PERP Telecommunication China/Hong Ko services	ong 3.7
ABM Investama Tbk PT Energy Indonesia 9.5% 08/05/2026	3.0
Mongolian Mining Corp/ Materials Mongolia Energy Resources LLC 12.5% 09/13/2026	2.9
Hilong Holding Ltd Energy China/Hong Ko 9.75% 11/18/2024	ong 2.8
Gajah Tunggal Tbk PT Automobiles & Indonesia 8.95% 06/23/2026 components	2.6
Studio City Co Ltd Consumer services Macao 7% 02/15/2027	2.6
Japfa Comfeed Indonesia Tbk Food, Indonesia PT 5.375% 03/23/2026 Food, beverage & tobacco	2.3
Elect Global Investments Ltd Real estate China/Hong Ko 4.1% PERP	ong 2.0

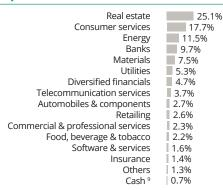
## **Portfolio characteristics**

Class A Hedged Acc
19.1%

## Geographical exposure 8



### Sector exposure 4,8



#### Credit ratings 10

Α	4.7%
BBB	15.5%
BB	30.1%
B & Below	32.9%
Non-Rated	16.1%
Cash <sup>9</sup>	0.7%

Investment grade	20.2%
High yield	63.0%
Average credit rating 11	BB-

## **Currency breakdown**

USD		99.89
HKD	0.2%	

#### **Fund facts**

Value Partners Hong Kong Limited

USD

HSBC Trustee (Cayman) Limited HSBC Institutional Trust Services (Asia) Limited 27 Mar 2012

- Class P USD/HKD Acc & MDis

23 Sep 2013

– Class A AUD/CAD/NZD Hedged MDis

26 Sep 2014

- Class P SGD Hedged MDis

5 Feb 2015

 Class A EUR Hedged MDis 14 Apr 2015

- Class A GBP Hedged MDis

16 Jul 2018

 Člass A EUR Hedged Acc 11 Apr 2022

- Class A RMB Hedged Acc & MDis

- Class A RMB MDis

Dealing frequency: Daily

## Fee structure & Subscription information

	Class A and Class P	Class A RMB	
Minimum subscription	HK\$80,000/USD10,000 or equivalent	RMB60,000	
Minimum subsequent subscription	HK\$40,000/USD5,000 or equivalent	RMB30,000	
Subscription fee	Up to 5.0%		
Management fee	1.5% p.a.		
Performance fee	Nil		

#### Senior investment staff

#### Co-Chairmen & Co-Chief Investment Officers:

Cheah Cheng Hye; Louis So

Senior Investment Directors: Norman Ho, CFA; Renee Hung

Fixed income investment team:

Co-Chief Investment Officer, Fixed Income: Sean Chang; Gordon ID, CFA

Head of Credit Research & Strategy: Anna Ho Senior Fund Manager: Danielle Li

**Key awards** 



## Best Fund Provider - High Yield Bond 12

~ Asian Private Banker Asset Management Awards for Excellence 2021

# Best Total Return – Greater China Fixed Income (5-Year, Winner) $^{13}$

HKCAMA & Bloomberg, Offshore China Fund Awards 2020

Best USD High Yield (5-Year) 14

~ Refinitiv, Lipper Fund Awards 2020 (Hong Kong)

Scan QR code<sup>15</sup>:





Fund documents notices

Source: HSBC Institutional Trust Services (Asia) Limited and Bloomberg, data as at the last valuation date of the month as stated above, unless stated otherwise, Performance is calculated on NAV to NAV in respective currencies with dividend reinvested and net of fees. All indices are for reference only. Our portfolio disclosure policy can be obtained from the Investment Manager upon request to email fis@up.com.hk.

1. Each hedged share class will hedge the Fund's base currency pack to its currency of denomination on a best efforts basis. However, the volatility of the hedged classes may be higher than that of the equivalent class denominated in the Fund's base currency. The hedged classes may be suitable for investors who wish to reduce the impact of changes in exchange rates between their local currency and the Fund's base currency. 2. As dividends may be paid out from capital, this may result in an immediate decrease in the NAV per share/unit and may reduce the laptic proposition of the proposition of t